Specification of Thermoelectric Module TETC1-03114L1T200

Description

The 31 couples, $31.75 \text{ mm} \times 31.75 \text{ mm}$ size single module is made of selected high performance ingot and fabricated by our unique "soft" processes to achieve superior cooling/heating performance. The module is able to run over one hundred thousand thermal cycles in 70 °C temperature change range with less 3% degrading. It is good for the need of frequently cooling down and heating up applications. If higher operation or processing temperature is required, please specify, we can design and manufacture the custom made module according to your special requirements.

Features

- No moving parts, no noise, and solid-state
- Compact structure, small in size, light in weight
- Environmental friendly
- RoHS compliant
- Precise temperature control
- Exceptionally reliable in quality, high performance

Performance Specification Sheet

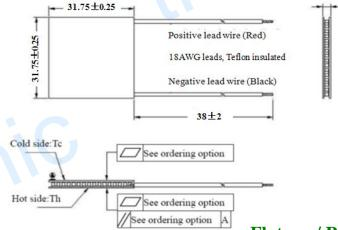
Application

- Food and beverage service refrigerator
- Portable cooler box for cars
- Liquid cooling
- Temperature stabilizer
- CPU cooler and scientific instrument
- Photonic and medical systems

Th(C)	27	50	Hot side temperature at environment: dry air, N ₂	
$DT_{max}(\mathcal{C})$	74	83 Temperature Difference between cold and hot side of the module when cooling capacity is zero at cold side		
U _{max} (Voltage)	4.09	4.4	Voltage applied to the module at DT _{max}	
I _{max(} amps)	14	14	DC current through the modules at DT _{max}	
Q _{Cmax} (Watts)	35.8	38.8	Cooling capacity at cold side of the module under DT=0 °C	
AC resistance(ohms)	0.21	0.23	The module resistance is tested under AC	
Tolerance (%)	±10		For thermal and electricity parameters	

H

Geometric Characteristics Dimensions in millimeters



Manufacturing Options

A. Solder:

1. T200: SbSn(Tmelt = 240 ℃)

B. Sealant:

1. SS: Silicone sealant

C. Ceramics:

1. Alumina (Al_2O_3 , white 96%)

D. Ceramics Surface Options:

1. Blank ceramics (not metalized)

Flatness/ Parallelism Option

Suffix	Thickness	Flatness/ Parallelism	Lead wire length(mm)
	(mm)	(mm)	Standard/Optional length
TF	0:4.7±0.15	0:0.08/0.08	38±2/Specify

90

Operation Cautions

- Cold side of the module sticked on the object being cooled
- Hot side of the module mounted on a heat radiator

30

40

 $\Delta T / °C$

50

60

70

80

• Work under DC

36

30

24

18

12

6

0

4

Voltage / V $_{\rm s}^{\rm v}$

1

0

0

0

10

20

Qc / W

Performance Curve

Performance Curves at Th=25 °C

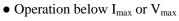
Imax = 14 A

I=12A

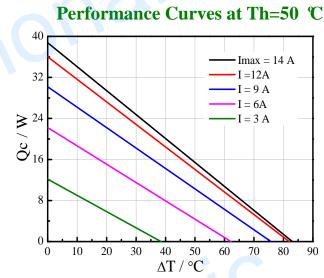
I = 9 A

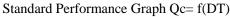
I = 6A

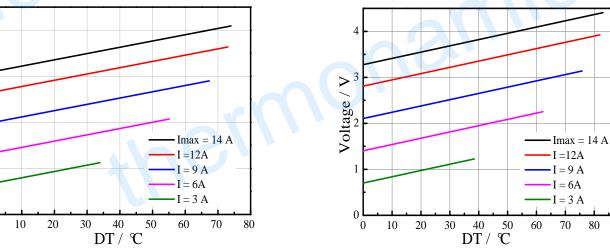
I = 3 A

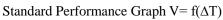


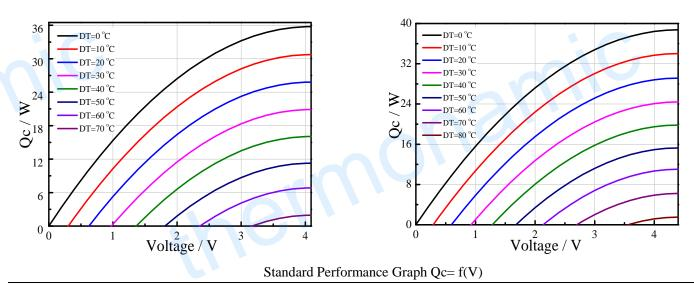
• Operation or storage module below 100 $\,$ \mathbb{C}







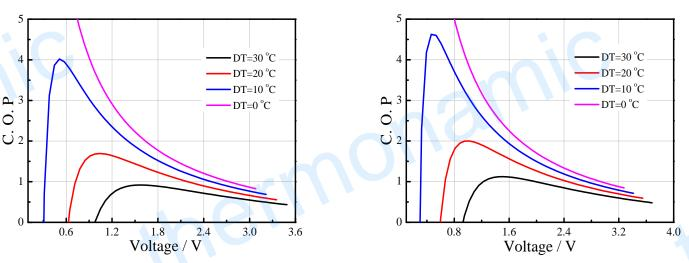




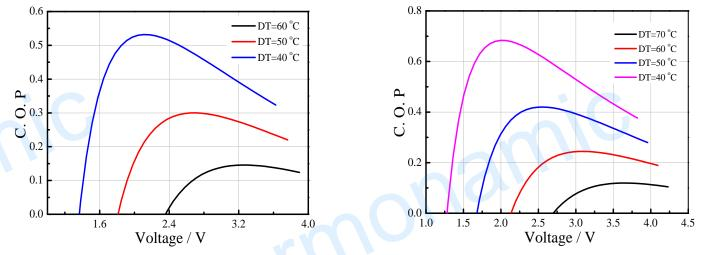
Creative technology with fine manufacturing processes provides you the reliable and quality products Tel: +86-791-88198288 Fax: +86-791-88198308 Email: <u>info@thermonamic.com.cn</u> Web Site: www.thermonamic.com

Performance Curves at Th=50 ℃

Performance Curves at Th=25 °C



Standard Performance Graph COP = f(V) of ΔT ranged from 0 to 30 °C

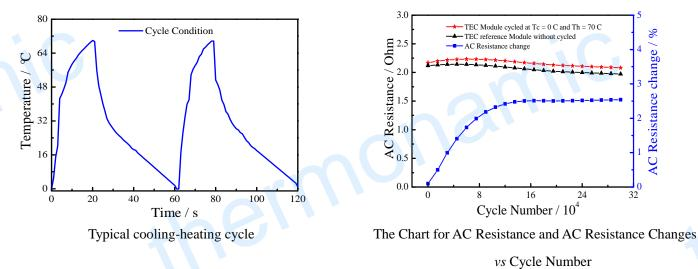


Standard Performance Graph COP = f(V) of ΔT ranged from 40 to 60/70 °C

Remark: The coefficient of performance (COP) is the cooling power Qc/Input power (V × I).

A typical 127 couples module is fabricated by the unique "soft" process and has demonstrated that it only has 2.5% degrading after 300,000 thermal cycling. The below graphic shows that in beginning 120,000 cycles, it degrade about 2.5%, and then go on stable with very tiny degrading in further 180,000 thermal cycles. It is derived out that the modules can go over million thermal cycles.

TEC Thermal Cycle Lifetime Test On TETC1-12706



Creative technology with fine manufacturing processes provides you the reliable and quality products Tel: +86-791-88198288 Fax: +86-791-88198308 Email: <u>info@thermonamic.com.cn</u> Web Site: www.thermonamic.com